

LF55 Pressure switch for refrigeration system



LF55 Series pressure switches are used to control

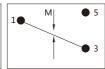
the pressure of compressor in refrigerant system, also available in air or water fluid. This series have quite stable performance with internal microswitch structure. Standard mounting bracket are

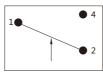
provided

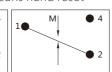
Contact Function

Arrow means the direction of pressure increasing, M means hand reset









Electrical Function

Rated Amps.(A)\Rated Voltage(V)	125VAC	250VAC	24VDC
Full Load	20A	10A	8A
Locked Roter	72A	72A	64A
Temperature	-10~120°C		

Specification

Model	Range(bar)		Differential (bar)		Factory Setting(bar)		Max Operating
Wiodei	Min	Max	Min	Max	OFF	ON	Pressure(bar)
LF5502	-0.5	2	0.2	0.7	1	0.5	16.5
LF5503	-0.5	3	0.35	1.5	2	1	16.5
LF5506	-0.5	6	0.6	4	3	2	16.5
LF5506M	-0.5	6	Reset Differential≤1bar		3	Manual Reset	16.5
LF5508	-0.2	7.5	0.7	4	3	2	20
LF5510	1	10	1	3	6	5	16.5
LF5514	2	14	1	4	10	8	20
LF5516	3	16	1	4	10	8	35
LF5520	5	20	2	5	16	13	35
LF5530	8	30	Fixed 3 to 5bar		20	15~17	35
LF5530M	8	30	Reset Differential≤4bar		20	Manual Reset	35
LF5530D	5	30	3	10	20	15	35
LF5532	8	32	2	6	20	17	35
LF5542	8	42	4	10	30	25	46.5

Conversion: 1kgf/cm²=14.2psi 1psi=68.95mbar

Note: Default connection is M12x1.25, if need British connection such as 7/16-20UNF,

please add 'E' in the end of the model

. Normally, use English system is screw thread is $7/16-20\mathrm{UNF}$